

# Journal of Renewable Energy and Environment

Research Article

Journal Homepage: www.jree.ir

# Renewable Energy-Based Systems on a Residential Scale in Southern Coastal Areas of Iran: Trigeneration of Heat, Power, and Hydrogen

Mehdi Jahangiri<sup>a\*</sup>, Fatemeh Karimi Shahmarvandi<sup>b</sup>, Reza Alayi<sup>c</sup>

<sup>a</sup> Department of Mechanical Engineering, Shahrekord Branch, Islamic Azad University, Shahrekord, Iran. <sup>b</sup> Department of Biomedical Engineering, Shahrekord Branch, Islamic Azad University, Shahrekord, Iran. <sup>c</sup> Department of Mechanical Engineering, Germi Branch, Islamic Azad University, Germi, Iran.

#### PAPER INFO

ABSTRACT

Paper history: Received 14 December 2020 Accepted in revised form 21 August 2021

*Keywords*: CO<sub>2</sub> Penalty, Interest Rate, Fuel Cell, Gas Boiler The use of small-scale Combined Heat and Power (CHP) to meet the electrical and thermal needs of buildings has grown exponentially and plans have been made in Iran to expand these systems. In view of the above, in the present work, for the first time, sensitivity analysis has been performed on the parameters of natural gas price, annual interest rate, and the price of pollutant penalties. The CHP system studied included fuel cell, biomass generator, solar cell, wind turbine, and gas boiler. The techno-econo-enviro simulations were performed by HOMER software and the study area was Abadan. The use of a dump load to convert excess electricity into heat and heat recovery in a biomass generator and fuel cell are other advantages presented by the present work. The minimum Cost of Energy (COE) is 1.16 \$/kWh. The results also showed that the use of biomass generators was economical when the annual interest rate was 30 %. The significant effect of using dump load on the required heat supply and the lowest price per kg of hydrogen produced equal to \$ 35.440 are other results of the present work. In general, the results point to the superiority of solar radiation potential over wind energy potential of the study area and the prominent role of dump load in providing heat on a residential scale is clearly seen. Also, for the current situation, using biomass is not cost-effective.

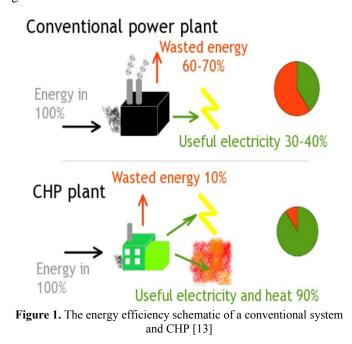
https://doi.org/10.30501/jree.2021.261980.1170

# **1. INTRODUCTION**

All around the globe, humans consume much energy to generate heat and electricity in such sectors as industry, construction, and agriculture [1, 2]. To ensure a sustainable future, especially in the wake of global warming and lack of fossil resources, further research and development works are essential to creating more efficient and environmentally friendly energy production systems [3, 4]. In response to this, being one of the best methods of energy efficiency [5], CHP can be a viable solution because it is usually useful to generate heat and electricity at the same time and is obtained in a single process and also, from a single energy source [6, 7]. The CHP system can be defined as a set of components: heat converter (or heat engine), generator, heat recovery system, and electric converter [8].

CHP systems improve the efficiency of the whole system and cause heat recovery in the power generation process [9]. Centralized power generation systems cause heat loss in generation and transportation [10]. For example, only one-third of the primary energy derived from a nuclear power plant is converted into electricity. Thus, the total efficiency of classical energy production (electricity and heat) is about 60 %, while the total efficiency of CHP can reach 90 %

\*Corresponding Author's Email: jahangiri.m@iaushk.ac.ir (M. Jahangiri) URL: https://www.jree.ir/article\_135328.html (Figure 1) [11, 12]. Thus, CHP systems improve the use of primary energy and in addition, can help diversify the country's energy mix with local electricity and heat generation.



Please cite this article as: Jahangiri, M., Karimi Shahmarvandi, F. and Alayi, R., "Renewable energy-based systems on a residential scale in southern coastal areas of Iran: Trigeneration of heat, power, and hydrogen", *Journal of Renewable Energy and Environment (JREE)*, Vol. 8, No. 4, (2021), 67-76. (https://doi.org/10.30501/jree.2021.261980.1170).

2423-7469/© 2021 The Author(s). Published by MERC. This is an open access article under the CC BY license (https://creativecommons.org/licenses/by/4.0/).



Population growth in Iran has created a significant demand for electricity generation [14]. The population has doubled in the last 35 years, from 40.2 million in 1981 to 80.2 million in 2016 [15]. CO<sub>2</sub> emissions per capita increased from 2.8 tons in 1981 to 8.28 tons in 2014 [15]. Some of the challenges of Iran's electricity industry are increased electricity demand, low efficiency of centralized thermal power plants, and electrical losses in transmission and distribution lines [16, 17]. Centralized thermal power plants generate about 95 % of Iran's electricity [16]. The residential sector in Iran consumes about 33 % of electricity [16]. The average efficiency of Iran's thermal power plants is 37 %, and electricity losses in the transmission and distribution network are about 12.6 % [15, 16]. This statistic shows that there is an urgent need to upgrade Iran's electricity system using new technologies such as distributed generation systems and CHP. The type of CHP in each case study is determined by the availability of technology and fuel. In Iran, CHP technology is related to internal combustion engines. The price of natural gas is low and is widely available in most parts of the country. Therefore, gas-fired CHP systems are the most suitable technology options in Iran.

So far, few works have been done in the field of simultaneous generation of electricity and heat in the distributed generation scenario by HOMER software. Here are some of them.

Waqar et al. in 2017 [18] evaluated a CHP-based microgrid in the grid connection mode in 6 cities in Pakistan using HOMER software. The reason for the investigation was the frequent disturbances in natural gas and forced use of electricity to provide the required heat. The components used were solar cells, batteries, and diesel generators. The researchers' objectives were to reduce environmental pollution and minimize the cost of energy production. The results showed that Gilgit station had the lowest COE amount of 0.049 \$/kWh, Lahore station had the lowest GHG emission amount about 1000 tons/y, Quetta station had the maximum waste heat recovery with an amount of 2040282 MWh/y, and Quetta station had the most electricity sales to the grid with a rate of 8322268 MWh/y.

Yuan et al. in 2017 [19] examined the use of a combined renewable energy system consisting of Photovoltaic Arrays (PV), wood-syngas CHP, and backup batteries in a typical semi-detached house in China. It was to meet home energy demand and reduce greenhouse gas emissions from fossil fuels. HOMER was used to simulate all operational configurations and to evaluate the system technically and economically. The results showed that the proposed optimum consisted of PV, wood gas generator, and the battery with the COE and NPC equal to 0.351 \$/kWh and 3572 \$, respectively.

Jahangiri et al. (2018) [20] in Zarrinshahr investigated the use of wind, solar, and biomass for simultaneous production of electricity and heat. The results showed that if the distance to the national grid in the study area was less than 2.58 km, receiving electricity from the national grid would be better than using biomass. Also, assuming a 15 % increase in electricity and gas prices annually and if 100 % of the energy required is provided by renewable energy sources over 25 years, the profit will be \$ 20,310.

Jahangiri et al. in 2018 [21], for the first time, evaluated the effect of heat recovery factor on the simultaneous production of electricity and heat evaluated in distributed generation by solar cells. HOMER software was used for simulation and the place of study was Isfahan. Three different scenarios were

considered for the fuel used by the generator and boiler, which were the diesel consumed by the generator and boiler, natural gas consumed by the generator and boiler, and the diesel consumed by the generator, and the natural gas consumed by the boiler. The results showed that by increasing the heat recovery factor, the consumption amount of fossil fuel reduced and as a result, the amount of  $CO_2$  emissions and the cost per KWh hour of energy decreased. The results also indicated that the cheapest scenario was the natural gas use for both the generator and the boiler. Also, the scenario of using diesel for the generator and natural gas for the boiler was the most expensive scenario. The cheapest electricity produced was priced at 0.167 \$/kWh.

Khormali and Niknam in 2019 [22] employed Homer software to minimize the cost of operating a grid-connected home-scale microgrid under usage time pricing. The study site was Gonbadkavoos Industrial Park in Iran and the evaluation criterion was Total NPC. The cost of diesel consumed was 0.16 \$/L and the cost of consumed gas was 0.04 \$/m<sup>3</sup>. The results of studies of two different scenarios of electricity exchange price with the network showed that during the year, in the first scenario 94.7 % and in the second scenario 35.2 % of electricity were purchased from the network. The results also showed a much better potential of solar energy than the potential of wind energy in the study area.

Kalamaras et al. in 2019 [23] conducted a feasibility study on the CHP system of an island separate from the national electricity grid in Greece. HOMER software was used for the studies and their system included solar cell, wind turbine, fuel cell, battery, electrolyzer, and hydrogen tank. The results illustrated that the selected system with a COE of 1.2 €/kWhcould meet the thermal and electrical needs throughout the year.

Gbadamosi et al. in 2020 [24] evaluated the optimal power and reliability analysis of the CHP-wind-solar hybrid system for agricultural applications. They used solver CPLEX to solve and their place of study was South Africa. The results showed that the CHP-wind-solar hybrid system would reduce costs by 48 % compared to the CHP system.

Masrur et al. in 2020 [25] conducted an energy-economic evaluation of a CHP-solar PV system for a camp in the United States using HOMER software. They chose two different scenarios to consider: one based on fossil fuels and one combined with solar PVs. The results showed that the solar PV-based system with 25,609 kWh/year energies generated by solar PVs had less LCOE (as much as 0.04 \$/kWh).

Pelaez et al. in 2021 [26] conducted a feasibility study for a solar cell-fuel cell-based CHP system using hydrogen as the fuel source. HOMER software was used for the simulation and the study site was an off-grid station in Spain. The results showed that the optimal system had a net present cost of \$ 1006293 and a cost per kWh of energy produced was \$ 0.8399. They also stated that although the system under consideration was not currently economically viable, it was technically feasible.

Elkadeem et al. in 2021 [27] analyzed the feasibility and optimization of a renewable energy-based desalination system (wind turbine-solar cell-diesel generator-battery) for an airport in Egypt. They used HOMER software for simulation and considered heat supply. For the optimal system, the results showed that the LCOE was equal to 0.08 \$/kWh and the payback time was 1.2 years. Also, compared to the traditional system of using a diesel generator, the optimal system produced 59.5% fewer pollutants.

According to studies, the effects of dump load and the use of heat recovery in a CHP system have not been studied so far. Also, due to the variability of the studied parameters, sensitivity analysis has rarely been done in the performed works. Therefore, in the present work, using a 20-year average climatic data and HOMER software, a technical-economicenvironmental study has been performed. Finding the optimal system, the amount of electricity, heat, and hydrogen production for each scenario, assessing the number of pollutants produced, as well as assessing the amount of electricity and excess heat are among the items done in the present work. It should also be noted that although the results of the present work are specific to this station, the proposed method can be used to implement a biomass-based CHP system anywhere in the world. Also, performing sensitivity analysis for different parameters makes it possible to evaluate the behavior of the system for wider applications in an area.

# 2. THE LOCATION UNDER STUDY

In today's world, the protection of coastal areas and their habitats is very important. Coastal environmental management seeks to adapt human uses and activities to the potential of the region [28]. For this reason, the city of Abadan was selected on the coastline of 5000 km south of Iran for the present work, and its wind speed and solar radiation data, including 20-year average data [29], were extracted from the NASA site. The required climatic data are given in Table 1. The location of the study station is also shown in Figure 2.

Data	Jan.	Feb.	Mar.	Apr.	May	Jun.	Jul.	Aug.	Sept.	Oct.	Nov.	Dec.
Solar radition (kWh/m <sup>2</sup> -day)	3.305	4.432	5.255	5.925	6.846	7.409	7.087	6.913	6.196	4.922	3.775	2.976
Wind speed (m/s)	2.100	2.800	3.000	3.300	3.400	4.500	4.400	3.600	3.300	2.200	2.200	2.100

Table 1. The climatic data for Abadan



Figure 2. The location of Abadan on the Iran map

# **3. METHODOLOGY**

For the present studies, HOMER software was used, which performed technical-economic-environmental studies together [20, 30]. This software had the ability to supply electricity, heat, and hydrogen and was used for analysis connected to the grid and standalone [31, 32]. Software optimizations are economical and the selected system has the lowest current net total price [33]. HOMER simulates the performance of the system under study over a year in time steps from one minute

to one hour [34]. A very important feature of HOMER software that distinguishes it from other software is the sensitivity analysis that considers the impact of variables that are beyond the user's control such as wind speed, fuel costs, etc. and helps determine how the optimal system changes because of the mentioned parametric variations [35, 36]. Table 2 presents the general advantages and limitations of HOMER software. Figure 3 also shows the flowchart of software performance to better understand the performed process.

Table 2. Advantages and	disadvantages	of HOMER software	[37]

Advantages	Disadvantages
Providing a list of real technologies simulated based on available equipment.	Being time-consuming and slow for some solutions.
Quite accurate simulation results for analysis and evaluation.	Requiring for accurate input data.
Providing a list of possible configurations based on	Requiring experience-based criteria to achieve a good
different technologies and different equipment sizes.	solution.
Solving many configurations quickly.	High quality of input data (resources).
Utility of results in learning to optimize systems with	Software's inability to guess key values or sizes in case of
different combinations.	their absence.

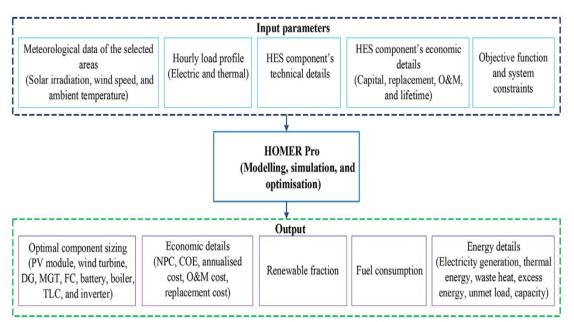


Figure 3. Flowchart of HOMER software performance [38]

By entering the average monthly radiation data, HOMER software calculates the air clearness index through the following equation [21, 39]:

$$k_{t} = \frac{H_{ave}}{H_{o,ave}}$$
(1)

where  $H_{ave}$  and  $H_{o,ave}$  are the radiation that reaches the surface of the earth and above the atmosphere, respectively.

The power produced by solar cells  $(P_{PV})$  in HOMER software is calculated using the following equation [40]:

$$P_{PV} = Y_{PV} f_{PV} \frac{\overline{G_T}}{\overline{G_{T,STC}}}$$
(2)

where  $Y_{pv}$  is the output power of the solar cell under standard conditions (kW),  $f_{PV}$  is the derating factor,  $\overline{G_T}$  is the solar radiation to the collector surface (kW/m<sup>2</sup>), and  $\overline{G_{T,STC}}$  is the value of G under standard conditions (1 kW/m<sup>2</sup>).

The angle of the solar cells is equal to the latitude of the studied station [41].

The output power of a wind turbine in real conditions depends on its location or, in other words, altitude [42, 43]. In HOMER software, the output power of wind turbines is calculated using the following equation [44]:

$$P_{WTG} = \frac{\rho}{\rho_0} P_{WTG,STP}$$
(3)

where  $\rho$  is the density of air in real conditions,  $\rho_0$  is the density of air in standard conditions, and  $P_{WTG, STP}$  is the output power of the turbine, which is obtained from the diagram of the turbine power curve.

The efficiency of the fuel cell and gas boiler in the present work is calculated by the following equation [45]:

$$\eta_{\text{gen}} = \frac{3.6 \, P_{\text{gen}}}{\dot{m}_{\text{fuel}} \, \text{LHV}_{\text{fuel}}} \tag{4}$$

where  $P_{gen}$  is the total annual electricity produced (kWh/y) and  $\dot{m}_{fuel}$  is the total annual fuel consumption (kg/y) and LHV<sub>fuel</sub> is the low heating value of the fuel (MJ/kg).

HOMER displays a list of classified systems based on the total NPC as the main output which is given by [46]:

$$NPC = \frac{C_{ann,total}}{CRF(i, R_{proj})}$$
(5)

where  $C_{ann,total}$  is the total annual cost (\$), CRF is the factor of capital recovery, i is the real interest rate, and  $R_{proj}$  is the lifetime of the project. The CRF that represents the capital return in N years is calculated by [47]:

$$CRF = \frac{i(1+i)^{N}}{(1+i)^{N} - 1}$$
(6)

$$i = \frac{i - f}{1 + f} \tag{7}$$

The COE in kWh during the project useful lifetime is also calculated as follows [48]:

$$COE = \frac{C_{ann,total}}{E_{Load Served}}$$
(8)

where  $E_{Load Served}$  is the actual electrical charge by the hybrid systems in kWh/y that is priced in dollars.

# **4. REQUIRED DATA**

To use the solar cell, information on the average monthly radiation intensity (Table 1), geographical location  $(30^{\circ} 40^{\circ} N, 48^{\circ} 30^{\circ} E)$ , and time zone of the studied station (GMT+03:30) is required. Also, the average wind speed (Table 1) and altitude (6 m) are the information required for wind turbines. Table 3 lists other information required for the simulation, including equipment price, equipment lifetime information, the available number of each equipment, etc.

The data used are natural gas price 0.015 and 0.03 \$/m<sup>3</sup>, average monthly biomass available for the study station equal to 0.788 ton/day, average animal biomass price in Iran 18 \$/ton, biomass carbon content 5 %, gasification ratio 0.7 %, biomass low heating value 5.5 MJ/kg, annual interest rates 20 % and 30 %, project useful lifetime 20 years, grid extension cost 7600.6 \$/km, grid maintenance cost 160 \$/y-km, average price of grid electricity 0.01392 \$/kWh, carbon dioxide emission penalty 0 and 150 \$/ton, the efficiency of gas boiler 85 %, the content of carbon monoxide

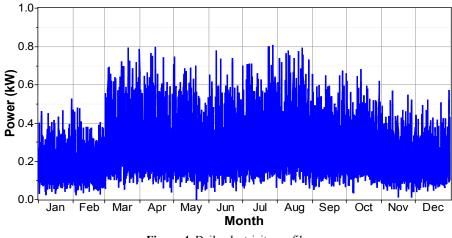
Table 3. The system information

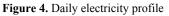
and unburned hydrocarbons in natural gas 4.4 g/m  $^3$  and 0.87 g/m  $^3$  , respectively.

The required power and heat diagrams are shown in Figures 4 and 5, in which the average annual power and heat

requirements are 5.92 kWh/day and 15.6 kWh/day, respectively.

E automatica and		Cost (\$)		Size to	Other information	Sahamatia	
Equipment	Capital	Replacement	0 & M	consider	Other Information	Schematic	
PV [49]	1000	1000	5	1-5	Lifetime: 25 years Derating factor: 90 %	S	
Biogas generator [20]	800	700	0.001	1	Lifetime: 15000 h Heat recovery ratio: 25 %	Hydrogen Tank	
Converter [50]	200	200	10	1-3	Lifetime: 10 years Efficiency: 90 %	Electrolyzer PV →	
BWC XL.1 wind turbine [51]	5725	3650	100	1	Lifetime: 20 years Hub height: 25 m	Primary Load 1 5.9 kWh/d Biogas	
Fuel cell [52]	400	400	0.01	1	Lifetime: 50000 h Heat recovery ratio: 25 %	Converter Fuel cell	
Electrolyzer [52]	100	100	5	1-5	Lifetime: 25 years Efficiency: 85 %	AC DC	
Hydrogen tank [49]	200	150	10	1-6	Lifetime: 25 years	Thermal Load 1	
Battery T-105 [36]	174	174	5	1-10	Lifetime: 845 kWh Nominal specs: 6V, 225 Ah	Boiler	





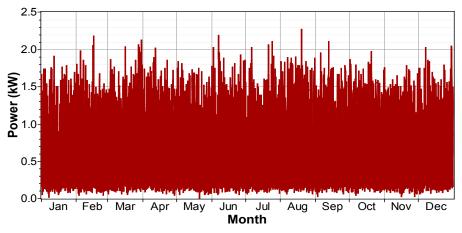


Figure 5. Daily thermal profile

#### **5. RESULTS AND DISCUSSION**

The results of the sensitivity analysis performed by the software for the system under consideration shown in Table 3, which includes an evaluation of 1419264 possible configurations, are given in Table 4.

From the results of Table 4, it can be seen that the optimal system under study includes 3 kW solar cells, 1 kW wind turbine, 1 kW biomass generator, 1 kW fuel cell, one battery, 2 kW electrolysis, and 2 kW electric converter. This system also includes a hydrogen storage tank. For the annual interest

rates of 20 % and 30 %, 3 and 2 hydrogen storage tanks are used, respectively. The lowest total NPC with 12046 \$ is for the second scenario, but the lowest COE with 1.160 \$/kWh is for the seventh scenario. Due to the constant solar radiation and wind speed and the amount of biomass available, in all scenarios, 47 % of the required energy is provided by renewable energy. The minimum and maximum gas consumptions for gas boiler and required heat supply are 493 m<sup>3</sup> (second scenario) and 500 m<sup>3</sup> (third and seventh scenarios), respectively.

Table 4. Simulations results

Scenario	Natural gas price (\$/m <sup>3</sup> )	Interest rate (%)	CO2 penalty (\$/ton)	Optimal configuration	Electricity production (kWh/y)	Thermal production (kWh/y)
1	0.015	20	0	3 PV, 1 WT, 1 Biog.,1 FC, 2 Conv., 1 Batt., 2 Elec., 3 H <sub>2</sub>	PV: 5888 WT: 681	Biog.:0 FC: 282
1	0.013	20	0	tank	Biog.: 0 FC: 1307	Boiler: 4169 Exc. Elec.: 1728
2	0.015	30	0	3 PV, 1 WT, 1 Biog.,1 FC, 2 Conv., 1 Batt., 2 Elec., 2 H <sub>2</sub> tank	PV: 5888 WT: 681 Biog.: 2 FC: 1303	Biog.:3 FC: 281 Boiler: 4142 Exc. Elec.: 1779
3	0.015	20	150	3 PV, 1 WT, 1 Biog.,1 FC, 2 Conv., 1 Batt., 2 Elec., 3 H <sub>2</sub> tank	PV: 5888 WT: 681 Biog.: 0 FC: 1339	Biog.:0 FC: 291 Boiler: 4199 Exc. Elec.: 1661
4	0.015	30	150	3 PV, 1 WT, 1 Biog.,1 FC, 2 Conv., 1 Batt., 2 Elec., 2 H <sub>2</sub> tank	PV: 5888 WT: 681 Biog.: 2 FC: 1336	Biog.:3 FC: 290 Boiler: 4170 Exc. Elec.: 1712
5	0.030	20	0	3 PV, 1 WT, 1 Biog.,1 FC, 2 Conv., 1 Batt., 2 Elec., 3 H <sub>2</sub> tank	PV: 5888 WT: 681 Biog.: 0 FC: 1308	Biog.:0 FC: 283 Boiler: 4171 Exc. Elec.: 1725
6	0.030	30	0	3 PV, 1 WT, 1 Biog.,1 FC, 2 Conv., 1 Batt., 2 Elec., 2 H <sub>2</sub> tank	PV: 5888 WT: 681 Biog.: 2 FC: 1305	Biog.:3 FC: 282 Boiler: 4143 Exc. Elec.: 1776
7	0.030	20	150	3 PV, 1 WT, 1 Biog.,1 FC, 2 Conv., 1 Batt., 2 Elec., 3 H <sub>2</sub> tank	PV: 5888 WT: 681 Biog.: 0 FC: 1340	Biog.:0 FC: 291 Boiler: 4199 Exc. Elec.: 1660
8	0.030	30	150	3 PV, 1 WT, 1 Biog.,1 FC, 2 Conv., 1 Batt., 2 Elec., 2 H <sub>2</sub> tank	PV: 5888 WT: 681 Biog.: 2 FC: 1337	Biog.:3 FC: 290 Boiler: 4170 Exc. Elec.: 1711

#### Table 4 (Continued)

Scenario	Total NPC (\$)	COE (\$/kWh)	Ren. fraction (%)	Nat. gas (m <sup>3</sup> )	Biomass (t)	Excess electricity (kWh/y)	Excess thermal (kWh/y)	Breakeven grid extension distance (km)	LCOH (\$/kg)	CO <sub>2</sub> emission (kh/y)
1	12507	1.184	47	497	0	1728	486	1.48	35.390	960
2	12046	1.667	47	493	3	1779	511	1.47	50.774	946
3	13223	1.161	47	500	0	1661	457	1.56	36.425	966
4	12554	1.657	47	497	3	1712	481	1.53	51.483	951
5	12544	1.183	47	497	0	1725	485	1.48	35.440	960
6	12100	1.679	47	494	3	1776	510	1.48	50.922	945
7	13260	1.160	47	500	0	1660	456	1.56	36.509	966
8	12579	1.655	47	497	3	1711	480	1.53	51.559	951

PV: Photovoltaic, WT: Wind turbine, Biog.: Biogas generator, FC: Fuel cell, Batt.: Battery, Elec.: Eletrolyzer, Exc. elec.: Excess electricity, Nat. gas: Natural gas, Ren. fraction: Renewable fraction According to the results, another noteworthy point is that for every price of natural gas and every penalty for pollutants, the use of biomass generators is economically justified when the annual interest rate is 30 %. According to the results, solar cells with a production of 5888 kWh/y and wind turbine with a production of 681 kWh/y have a significant role in supplying the required electricity. Of course, after solar cells, the fuel cell is in the second place with the highest amount of electricity production. According to the results, the highest electricity generation by the fuel cell in the seventh scenario is 1340 kWh/y.

Given that dump load is used to convert excess electricity into heat in the present work, according to Table 3, the results show that much of the surplus electricity generated, which according to the results is completely cheaper than the heat generated by fossil fuels, with a value of 1779 kWh/y is in the second scenario.

According to the results, to provide the required heat in all the scenarios studied, the gas boiler had the largest share, followed by the excess electricity converted by the dump load and the fuel cell. It can also be seen that in all scenarios, some excess heat is generated that has no use, and if the system is connected to a district heating network, selling it can reduce costs slightly. The maximum excess heat with the amount of 511 kWh/y is in the second scenario, and the reason is that the dump load has generated more heat in this scenario.

To compare the standalone mode with the grid-connected mode, it can be seen that the minimum and maximum distances from the national power grid should be 1470 m and 1560 m, respectively, in order to use this system economically. Another important point is about the effect of interest rates on the cost per kg of hydrogen produced so that by increasing the interest rate from 20 % to 30 %, the cost per kilogram of hydrogen produced will be about \$ 15 more. The lowest and highest costs per kilogram of hydrogen produced with amounts of 35.39 \$ and 51.559 \$ are for the first and eighth scenarios, respectively.

Due to the use of natural gas fuel in all scenarios, about 1 ton of  $CO_2$  emissions are emitted each year in each scenario. Based on the results, as a general result, it can be said that with the increase of the annual interest rate, the price per kWh of energy increases, the consumption of natural gas decreases, the use of biomass increases, the emission of pollutants decreases, the price each kg of hydrogen produced increases sharply, and excess electricity increases. Also, according to the results, with the increase in the price of penalty for

pollutants produced, the amount of COE decreases, the amount of natural gas consumption increases, biomass consumption remains unchanged, the amount of excess electricity decreases, pollutant emissions increase, and the price of each Kg of hydrogen produced also increases. In general, the effect of increasing interest rates is the opposite of the effect of increasing the penalty price of pollutants.

Given that the most economically appropriate system is the system that has the lowest total NPC value, the second scenario is selected as the most appropriate one. Figure 6 shows the monthly average electricity production for Scenario 2. It is observed that much of the electricity (about 75 %) is generated by solar cells; in May to October, the share of solar cells is higher than that in other months. This indicates a very high radiation potential of the study station. The fuel cell is also the second-largest producer of electricity, supplying 17 % of the electricity generated, mainly in the months of March and October to December. Wind energy is the third-largest producer of electricity generated, with the share of wind energy in June and July being more significant. The biomass generator also plays a negiligible role in the electricity generated in January.

Figure 7 shows the average monthly heat generation for the second scenario. It can be seen that gas boilers with the production of about 67 % of the thermal need, especially in the cold months of the year (October to April), have the largest share in the required heat production. The important point is the large share of surplus electricity in heat production, which is about 29 % and is more significant in the months of May to September. According to the results of Figure 7, the share of fuel cells in heat production in all months of the year is almost constant and is about 5 %. Also, the share of biomass generators in heat production is very low and is in January.

# 6. LIMITATIONS

As the number of sensitivity analysis modes or parameters involved in sensitivity analysis increases, the computation time increases exponentially, requiring very powerful computers. Also, due to the use of 20-year average data instead of one-year data, the results may be slightly different from the actual situation. Also, the cheap electricity of the national grid and fossil fuels and the absence of penalties for pollutants in Iran make the scenarios under study uneconomical in the current situation.

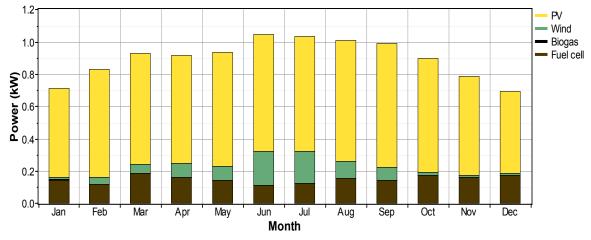


Figure 6. Monthly average electricity production

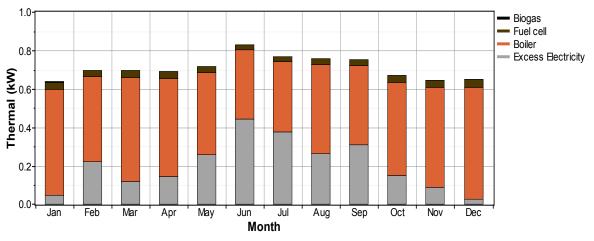


Figure 7. Monthly average thermal production

# 7. CONCLUSIONS

Despite the many advantages of CHP power plants, compared to other power and heat generation systems separately, including higher efficiency, reliability, stability and financial savings, environment, etc., these power plants have received slight attention in Iran. Therefore, in the present work, a CHP system on a residential scale including wind-solar-biomassfuel cell-gas boiler-dump load components was investigated using HOMER software. Heat recovery was also performed in biomass generators and fuel cells. To look into the effect of variable parameters on the results, sensitivity analyses were performed on natural gas prices, annual interest rates, and emission penalties. Novelties and benefits of the present work included use of up-to-date prices for equipment used, annual interest rate and fossil fuel prices, use of heat recovery in the fuel cell and biogas generator, sensitivity analysis on the effective parameters, as well as investigating the role of dump load in the required heat supply. The important results of the present work are:

- The lowest COE price in the studied scenarios is  $1.160 \$ /kWh.

- The supply of energy required by renewable energy is equal to 47 %.

- The use of biomass for an interest rate of 20 % is not economically justified.

- Much electricity is generated by solar cells, fuel cells, and wind turbines, in order.

- The highest heat produced by gas boiler, dump load, and fuel cell, in order.

- The minimum distance from the national electricity grid in order to be economical to use the standalone system is 1.47 km.

- The lowest cost per kilogram of hydrogen produced is 35.390 \$/kg.

- The maximum annual surplus electricity production is equal to 1779 kWh.

- The maximum annual surplus heat production is equal to 511 kWh.

- About 1 ton of  $\text{CO}_2$  emissions are emitted each year in each scenario.

To continue the present work, the following suggestions are provided along with the reason for reviewing them.

- For stations with different climates, the studied hybrid system should be implemented so that the effect of climate on system performance can be seen more clearly.

- Given that, the use of biomass is not economical in the current situation (20 % annual interest rate), other technologies for the use of biomass should be evaluated.

- Due to the surplus electricity generated, the system should also be evaluated when connected to the grid to see the effect of electricity exchange with the grid on the price of each kWh of electricity generated.

- The scale of the present work is domestic. The current renewable hybrid system can be used on a commercial or industrial scale to further determine the impact of such parameters as "dump load" and "heat recovery ratio".

- It is recommended to use other methods of hydrogen production, for example, using a reformer, because the price of hydrogen produced in the present work is very high.

# 8. ACKNOWLEDGEMENT

The authors would like to thank all the organizations that provided data for this work.

#### NOMENCLATURE

i	Annual interest rate (%)
f	Annual inflation rate (%)
i'	Nominal interest rate (%)
CRF	Capacity Recovery Factor
R <sub>proj</sub>	Lifetime of project (year)
k <sub>t</sub>	Clearness index
H <sub>o,ave</sub>	Radiation on the horizontal surface above the
1 lo,ave	atmosphere (kWh/m <sup>2</sup> -day)
Y <sub>PV</sub>	Output power of solar cell under standard conditions
	(kW)
$f_{PV}$	Derating factor (%)
$\frac{f_{PV}}{G_T}$	Incident radiation on the cell's surface on a monthly
1	basis (kW/m <sup>2</sup> )
Have	Monthly average radiation that reaches the surface of
	the earth (kWh/m <sup>2</sup> -day)
G <sub>T,STC</sub>	Incident radiation on the cell's surface under standard
-,	conditions (1 kW/m <sup>2</sup> )
P <sub>PV</sub>	Output power of PV cells (kW)
Cann,total	Total annual cost (\$)
Eload served	Real electrical load by system (kWh/yr)
Pgen	Electricity produced by diesel generators (kW)
m <sub>fuel</sub>	Fuel consumption of generator (units/hr)
P <sub>WTG</sub>	Power output of wind turbine (kW)
P <sub>WTG, STP</sub>	Power output of wind turbine at standard pressure and
	temperature (kW)
у	Year
GMT	Greenwich Mean Time
O & M	Operations and Maintenance (\$)
Ν	Useful life-time (year)
CHP	Combined Heat and Power
LCOH	Levelized Cost of Hydrogen (\$/kg)
NPC	Net Present Cost (\$)

COE	Levelized Cost of Energy (\$/kWh)
LHV <sub>fuel</sub>	Lower Heating Value of the fuel (MJ/kg)
Greek letters	
$\rho_0$	Air density at standard pressure and temperature equal
	to 1.225 kg/m <sup>3</sup>
ρ	Actual air density (kg/m <sup>3</sup> )
$\eta_{gen}$	Electrical efficiency of generator (%)

#### REFERENCES

- Alidadi Shamsabadi, A., Jahangiri, M., Koohi Faegh, A. and Raeisi Dehkordi, A., "Biogas production in a dairy cow unit to provide a sustainable solution for reducing the environmental pollutions and pathogens", *Proceedings of 11<sup>th</sup> International Energy Conference (IEC 2016)*, Tehran, Iran, (2016). (https://www.cademia.edu/37642439/Biogas\_production\_in\_a\_dairy\_c ow\_unit\_to\_provide\_a\_sustainable\_solution\_for\_reducing\_the\_environ mental\_pollutions\_and\_pathogens).
- Zaniani, J.R., Ghahfarokhi, S.T., Jahangiri, M. and Shamsabadi, A.A., "Design and optimization of heating, cooling and lightening systems for a residential villa at Saman city, Iran", *Journal of Engineering, Design and Technology*, Vol. 17, (2019), 41-52. (https://doi.org/10.1108/JEDT-01-2018-0003).
- Alamdari, P., Nematollahi, O. and Jahangiri, M., "Feasibility study of wind energy for generate electricity in Province of Sistan and Baluchistan, case study: Nosrat Abad", *Proceedings of 3<sup>rd</sup> International Scientific Conference of Iranian Students in Belarus-Minsk*, (2012). (https://www.researchgate.net/publication/321623925\_Feasibility\_study \_of\_wind\_energy\_for\_generate\_electricity\_in\_Province\_of\_Sistan\_and \_Baluchistan\_case\_study\_Nosrat\_Abad).
- Sorgulu, F. and Dincer, I., "Development and assessment of a biomassbased cogeneration system with desalination", *Applied Thermal Engineering*, Vol. 185, (2021), 116432. (https://doi.org/10.1016/j.applthermaleng.2020.116432).
- Fakhari, I., Behzadi, A., Gholamian, E., Ahmadi, P. and Arabkoohsar, A., "Comparative double and integer optimization of low-grade heat recovery from PEM fuel cells employing an organic Rankine cycle with zeotropic mixtures", *Energy Conversion and Management*, Vol. 228, (2021), 13695. (https://doi.org/10.1016/j.enconman.2020.113695).
- Ahmadi, A., Jamali, D.H., Ehyaei, M.A. and Assad, M.E.H., "Energy, exergy, economic and exergoenvironmental analyses of gas and air bottoming cycles for production of electricity and hydrogen with gas reformer", *Journal of Cleaner Production*, Vol. 259, (2020), 120915. (https://doi.org/10.1016/j.jclepro.2020.120915).
- Abu-Rayash, A. and Dincer, I., "A sustainable trigeneration system for residential applications", *Journal of Energy Resources Technology*, Vol. 143, (2021), 012101. (https://doi.org/10.1115/1.4047599).
- Shaygan, M., Ehyaei, M.A., Ahmadi, A., Assad, M.E.H. and Silveira, J.L., "Energy, exergy, advanced exergy and economic analyses of hybrid polymer electrolyte membrane (PEM) fuel cell and photovoltaic cells to produce hydrogen and electricity", *Journal of Cleaner Production*, Vol. 234, (2019), 1082-1093. (https://doi.org/10.1016/j.jclepro.2019.06.298).
- Ehyaei, M.A., Ahmadi, A., Assad, M.E.H. and Rosen, M.A., "Investigation of an integrated system combining an organic rankine cycle and absorption chiller driven by geothermal energy: Energy, exergy, and economic analyses and optimization", *Journal of Cleaner Production*, Vol. 258, (2020), 120780. (https://doi.org/10.1016/j.jclepro.2020.120780).
- Pahlavan, S., Jahangiri, M., Shamsabadi, A.A. and Baharizadeh, A., "Assessing the current status of renewable energies and their limitations in Iran", *International Journal of Renewable Energy Development*, Vol. 9, (2020), 97-105. (https://doi.org/10.14710/ijred.9.1.97-105).
- Rosen, M.A., Le, M.N. and Dincer, I., "Efficiency analysis of a cogeneration and district energy system", *Applied Thermal Engineering*, Vol. 25, (2005), 147-159. (https://doi.org/10.1016/j.applthermaleng.2004.05.008).
- Boudellal, M., "Cogénération et micro-cogénération-2e éd.: Solutions pour améliorer l'efficacité énergétique", *Dunod*, (2013). (https://www.dunod.com/sciences-techniques/cogeneration-et-microcogeneration-solutions-pour-ameliorer-efficacite).
- Combined heat and power (cogeneration)-making the most of energy, Green City Times, (2020). (https://www.greencitytimes.com/combinedheat-and-power), (Accessed: 04 Dec. 2020).

- Mostafaeipour, A., Rezaei, M., Jahangiri, M. and Qolipour, M., "Feasibility analysis of a new tree-shaped wind turbine for urban application: A case study", *Energy & Environment*, Vol. 31, (2020), 1230-1256. (https://doi.org/10.1177%2F0958305X19888878).
- World Bank Statistics, Electric power transmission and distribution losses | World Bank Data, (2020). (https://data.worldbank.org/indicator/EG.ELC.LOSS.ZS?locations=IR), (Accessed: 04 Dec. 2020).
- TAVANIR Publication, Statistics of Iran power generation, In: Iran power generation and transmission company statistics, Tavanir, (2008). (http://www.satba.gov.ir/suna\_content/media/image/2017/02/5196\_orig. pdf?t=636219021775330000).
- Fakhari, I., Behzadi, A., Gholamian, E., Ahmadi, P. and Arabkoohsar, A., "Design and tri-objective optimization of a hybrid efficient energy system for tri-generation, based on PEM fuel cell and MED using syngas as a fuel", *Journal of Cleaner Production*, Vol. 290, (2021), 125205. (https://doi.org/10.1016/j.jclepro.2020.125205).
- Waqar, A., Shahbaz Tanveer, M., Ahmad, J., Aamir, M., Yaqoob, M. and Anwar, F., "Multi-objective analysis of a CHP plant integrated microgrid in Pakistan", *Energies*, Vol. 10, (2017), 1625. (https://doi.org/10.3390/en10101625).
- Yuan, J., Xu, J., Wang, Y. and Sutrisna, M., "Techno-economic study of a distributed hybrid renewable energy system supplying electrical power and heat for a rural house in China", *Proceedings of International Conference on Renewable Energy and Environment (ICREE 2017)*, Toronto, Canada, (2018). (https://doi.org/10.1088/1755-1315/127/1/012001).
- Jahangiri, M., Rizi, R.A. and Shamsabadi, A.A., "Feasibility study on simultaneous generation of electricity and heat using renewable energies in Zarrin Shahr, Iran", *Sustainable Cities and Society*, Vol. 38, (2018), 647-661. (https://doi.org/10.1016/j.scs.2018.01.043).
- Pahlavan, S., Jahangiri, M., Alidadi Shamsabadi, A. and Rahimi Ariae, A., "Assessment of PV-based CHP system: The effect of heat recovery factor and fuel type", *Journal of Energy Management and Technology*, Vol. 3, (2019), 40-47. (https://doi.org/10.22109/jemt.2018.137207.1106).
- Khormali, S. and Niknam, E., "Operation cost minimization of domestic microgrid under the time of use pricing using HOMER", *Proceedings of 20<sup>th</sup> International Scientific Conference on Electric Power Engineering (EPE)*, (2019), 1-6. (https://doi.org/10.1109/EPE.2019.8778109).
- Kalamaras, E., Belekoukia, M., Lin, Z., Xu, B., Wang, H. and Xuan, J., "Techno-economic assessment of a hybrid off-grid DC system for combined heat and power generation in remote islands", *Energy Procedia*, Vol. 158, (2019), 6315-6320. (https://doi.org/10.1016/j.egypro.2019.01.406).
- Gbadamosi, S.L. and Nwulu, N.I., "Optimal power dispatch and reliability analysis of hybrid CHP-PV-wind systems in farming applications", *Sustainability*, Vol. 12, (2020), 8199. (http://doi.org/10.3390/su12198199).
- Masrur, H., Khan, K.R., Abumelha, W. and Senjyu, T., "Efficient energy delivery system of the CHP-PV based microgrids with the economic feasibility study", *International Journal of Emerging Electric Power Systems*, Vol. 21, (2020), 20190144. (https://doi.org/10.1515/ijeeps-2019-0144).
- Pelaez-Pelaez, S., Colmenar-Santos, A., Pérez-Molina, C., Rosales, A.E. and Rosales-Asensio, E., "Techno-economic analysis of a heat and power combination system based on hybrid photovoltaic-fuel cell systems using hydrogen as an energy vector", *Energy*, Vol. 224, (2021), 120110. (https://doi.org/10.1016/j.energy.2021.120110).
- Elkadeem, M.R., Kotb, K.M., Elmaadawy, K., Ullah, Z., Elmolla, E., Liu, B., Wang, S., Dan, A. and Sharshir, S.W., "Feasibility analysis and optimization of an energy-water-heat nexus supplied by an autonomous hybrid renewable power generation system: An empirical study on airport facilities", *Desalination*, Vol. 504, (2021), 114952. (https://doi.org/10.1016/j.desal.2021.114952).
- Nematollahi, O., Alamdari, P., Jahangiri, M., Sedaghat, A. and Alemrajabi, A.A., "A techno-economical assessment of solar/wind resources and hydrogen production: A case study with GIS maps", *Energy*, Vol. 175, (2019), 914-930. (https://doi.org/10.1016/j.energy.2019.03.125).
- 29. Jahangiri, M., Haghani, A., Heidarian, S., Alidadi Shamsabadi, A. and Pomares, L.M., "Electrification of a tourist village using hybrid renewable energy systems, Sarakhiyeh in Iran", *Journal of Solar*

*Energy Research*, Vol. 3, (2018), 201-211. (https://journals.ut.ac.ir/article 68643.html).

- Shamsabadi, A.A., Jahangiri, M., Bardei, F.K. and Raeisi, H.A., "Investigation of sensitivity analysis in the generation of renewable electricity for a hybrid system in Iran", *Proceedings of 12<sup>th</sup> International Energy Conference (IEC 2018)*, Tehran, Iran, (2018). (https://en.civilica.com/doc/848589).
- Jahangiri, M., Soulouknga, M.H., Bardei, F.K., Shamsabadi, A.A., Akinlabi, E.T., Sichilalu, S.M. and Mostafaeipour, A., "Techno-econoenvironmental optimal operation of grid-wind-solar electricity generation with hydrogen storage system for domestic scale, case study in Chad", *International Journal of Hydrogen Energy*, Vol. 44, (2019), 28613-28628. (https://doi.org/10.1016/j.ijhydene.2019.09.130).
- Pahlavan, S., Jahangiri, M., Alidadi Shamsabadi, A. and Khechekhouche, A., "Feasibility study of solar water heaters in Algeria, a review", *Journal of Solar Energy Research*, Vol. 3, (2018), 135-146. (https://jser.ut.ac.ir/article\_67424.html).
- Jahangiri, M., Shamsabadi, A.A., Mostafaeipour, A., Rezaei, M., Yousefi, Y. and Pomares, L.M., "Using fuzzy MCDM technique to find the best location in Qatar for exploiting wind and solar energy to generate hydrogen and electricity", *International Journal of Hydrogen Energy*, Vol. 45, (2020), 13862-13875. (https://doi.org/10.1016/j.ijhydene.2020.03.101).
- Jahangiri, M., Haghani, A., Mostafaeipour, A., Khosravi, A. and Raeisi, H.A., "Assessment of solar-wind power plants in Afghanistan: A review", *Renewable and Sustainable Energy Reviews*, Vol. 99, (2019), 169-190. (https://doi.org/10.1016/j.rser.2018.10.003).
- Jahangiri, M., Khosravi, A., Raiesi, H.A. and Mostafaeipour, A., "Analysis of standalone PV-based hybrid systems for power generation in Rural area", *Proceedings of International Conference on Fundamental Research in Electrical Engineering*, Tehran, Iran, (2017). (https://en.civilica.com/doc/672922/).
- Jahangiri, M., Haghani, A., Heidarian, S., Mostafaeipour, A., Raiesi, H.A. and Shamsabadi, A.A., "Sensitivity analysis of using solar cells in regional electricity power supply of off-grid power systems in Iran", *Journal of Engineering, Design and Technology*, Vol. 18, (2020), 1849-1866. (https://doi.org/10.1108/JEDT-10-2019-0268).
- Okedu, K.E. and Uhunmwangho, R., "Optimization of renewable energy efficiency using HOMER", *International Journal of Renewable Energy Research (IJRER)*, Vol. 4, (2014), 421-427. (https://www.ijrer.org/ijrer/index.php/ijrer/article/view/1231).
- Das, B.K., Tushar, M.S.H. and Zaman, F., "Techno-economic feasibility and size optimisation of an off-grid hybrid system for supplying electricity and thermal loads", *Energy*, Vol. 215, (2021), 119141. (https://doi.org/10.1016/j.energy.2020.119141).
- Ebrahimi, S., Jahangiri, M., Raiesi, H.A. and Ariae, A.R., "Optimal planning of on-grid hybrid microgrid for remote island using HOMER software, Kish in Iran", *International Journal of Energetica*, Vol. 3, (2018), 13-21. (https://doi.org/10.47238/ijeca.v3i2.77).
- Moein, M., Pahlavan, S., Jahangiri, M. and Alidadi Shamsabadi, A., "Finding the minimum distance from the national electricity grid for the cost-effective use of diesel generator-based hybrid renewable systems in Iran", *Journal of Renewable Energy and Environment (JREE)*, Vol. 5, (2018), 8-22. (https://doi.org/10.30501/jree.2018.88377).
- Jahangiri, M., Alidadi Shamsabadi, A. and Saghaei, H., "Comprehensive evaluation of using solar water heater on a household scale in Canada", *Journal of Renewable Energy and Environment (JREE)*, Vol. 5, (2018), 35-42. (https://doi.org/10.30501/jree.2018.88491).
- 42. Alamdari, P., Nematollahi, O., Jahangiri, M. and Hajji Malayeri, A., "Feasibility study of wind energy potential in Alborz province for

generate electricity, a case study: Eshtehard", *Proceedings of 1st Specialty Conference of the Wind and Sun*, Tehran, Iran, (2012). (https://en.civilica.com/doc/136593/).

- Sedaghat, A., Mostafaeipour, A., Rezaei, M., Jahangiri, M. and Mehrabi, A., "A new semi-empirical wind turbine capacity factor for maximizing annual electricity and hydrogen production", *International Journal of Hydrogen Energy*, Vol. 45, (2020), 15888-15903. (https://doi.org/10.1016/j.ijhydene.2020.04.028).
- 44. Jahangiri, M., Hajji Malayeri, A., Sedaghat, A. and Aghaei, E., "Investigating wind potential for clean energy production in Khorasan Razavi Province, case study: Jangal station", *Proceedings of 1<sup>st</sup> Specialty Conference of the Wind and Sun*, Tehran, Iran, (2012). (https://en.civilica.com/doc/136596/).
- Ariae, A.R., Jahangiri, M., Fakhr, M.H. and Shamsabadi, A.A., "Simulation of biogas utilization effect on the economic efficiency and greenhouse gas emission: A case study in Isfahan, Iran", *International Journal of Renewable Energy Development*, Vol. 8, (2019), 149-160. (https://doi.org/10.14710/ijred.8.2.149-160).
- Mostafaeipour, A., Jahangiri, M., Haghani, A., Dehshiri, S.J.H., Dehshiri, S.S.H., Sedaghat, A., Saghaei, H., Akinlabi, E.T., Sichilalu, S.M., Chowdhury, M.S. and Techato, K., "Statistical evaluation of using the new generation of wind turbines in South Africa", *Energy Reports*, Vol. 6, (2020), 2816-2827. (https://doi.org/10.1016/j.egyr.2020.09.035).
- Jahangiri, M., Shamsabadi, A.A., Riahi, R., Raeiszadeh, F. and Dehkordi, P.F., "Levelized cost of electricity for wind-solar power systems in Japan, a review", *Journal of Power Technologies*, Vol. 100, (2020), 188-210. (https://papers.itc.pw.edu.pl/index.php/JPT/article/view/1359).
- Jahangiri, M., Shamsabadi, A.A., Nematollahi, O. and Mostafaeipour, A., "Enviro-economic investigation of a new generation of wind turbines", *International Journal of Strategic Energy and Environmental Planning*, Vol. 2, (2020), 43-59. (https://www.researchgate.net/publication/341670932\_Enviroeconomic\_Investigation\_of\_a\_New\_Generation\_of\_Wind\_Turbines\_Int ernational\_Journal\_of\_Strategic\_Energy\_Environmental\_Planning\_2\_3 \_pp\_43-59).
- Rezk, H., Alghassab, M. and Ziedan, H.A., "An optimal sizing of standalone hybrid PV-fuel cell-battery to desalinate seawater at Saudi NEOM city", *Processes*, Vol. 8, (2020), 382. (https://doi.org/10.3390/pr8040382).
- Ghaderian, A., Jahangiri, M. and Saghaei, H., "Emergency power supply for NICU of a hospital by solar-wind-based system, a step towards sustainable development", *Journal of Solar Energy Research*, Vol. 5, (2020), 506-515. (https://doi.org/10.22059/jser.2020.306423.1166).
- Jahangiri, M., Nematollahi, O., Haghani, A., Raiesi, H.A. and Alidadi Shamsabadi, A., "An optimization of energy cost of clean hybrid solarwind power plants in Iran", *International Journal of Green Energy*, Vol. 16, (2019), 1422-1435. (https://doi.org/10.1080/15435075.2019.1671415).
- Ghenai, C. and Bettayeb, M., "Grid-tied solar PV/fuel cell hybrid power system for university building", *Energy Procedia*, Vol. 159, (2019), 96-103. (https://doi.org/10.1016/j.egypro.2018.12.025).
- Zaniani, J.R., Dehkordi, R.H., Bibak, A., Bayat, P. and Jahangiri, M., "Examining the possibility of using solar energy to provide warm water using RETScreen4 software (Case study: Nasr primary school of pirbalut)", *Current World Environment*, Vol. 10, (2015), 835-841. (https://doi.org/10.12944/CWE.10.Special-Issue1.101).

76